

Laboratory Filtration Products Simplifying Progress

SARTURIUS



Table of Contents 03

Table of Contents

Filtration and ultrafiltration are essential process steps in nearly all environmental, chemistry and bioscientific laboratory applications.

Sartorius supplies a wide range of individual filter papers, microporous membranes, filtration devices, ultrafiltration units and protein purification devices to suit these applications. This catalog provides a condensed overview of the Sartorius Lab Filtration product range. Please contact us directly for specialty catalogs – available for in-depth technical information.

Oltranitration	
Protein Concentration	10
DNA Concentration	50
Protein Purification	57
Virus Purification and Concentration	59
Filtration Devices	
Minisart® Standard Syringe Filters	66
Medical Device CE-Minisart® Syringe Filters	76
Claristep® Syringeless Filtration	83
NEW! Sartolab® P20 Pressure Filter Units	89
Sartolab® RF 50	91
NEW! Sartolab® RF BT	93
Sartolab® Multistation	96
Sartoclear Dynamics® Lab P15	98
NEW! Sartoclear Dynamics® Lab V	100
Chemical Compatibility	104
Basic Filtration	
Filter Papers	110
Glass and Quartz Microfiber Filters	115
Membrane Filters	120
Blotting Chromatography Papers & Blotting Membranes	129
Filtration Equipment	131
Combisart® Manifolds	141



Ultrafiltration

Table of Contents

Membrane Selection Guide	8
Protein Concentration	
Vivaspin® 500	10
Vivaspin [®] 2	12
Centrisart® 1	15
Vivaspin® Turbo 4 PES	17
Vivaspin® 6	19
Vivaspin® 15R	21
Vivaspin® Turbo 15 PES	23
NEW! Vivaspin® Turbo 15 RC	25
Vivaspin® 20	27
Vivaclear Centrifugal Filters	30
Vivacell 100	31
Vivaflow® 50	35
Vivaflow® 50R	38
Vivaflow® 200	41
Vivapore® Solvent Absorption Concentrators	44
Ultrafiltration Membrane Filters	46
DNA Concentration	
Vivacon® 500	50
Vivacon® 2	53
Protein Purification	
Vivapure® Ion Exchange Protein Purification Products	57
Virus Purification and Concentration	
Vivapure® Virus Purification and Concentration Kits	59
Adenovirus Purification with AdenoPACK Kits	60
Lentivirus Purification with LentiSELECT Kit	62

Introduction

Ultrafiltration is a convective process using anisotropic semi-permeable membranes to separate macromolecular species and solvents – primarily on the basis of size.

By allowing solvents and salts to pass the ultrafiltration membrane, macromolecules which are hindered to pass it, are concentrated. Ultrafiltration can also be applied in solvent exchange applications. Multiple concentration and refilling steps will progressively lead to a buffer exchange, replacing lengthy techniques like dialysis. Although ultrafiltration is not a standard method for separating and fractionating macromolecules, it can be used as such if the macromolecules differ at least 10 times in size. Ultrafiltration is a gentle, non-denaturing method that is more efficient and flexible than other processes.

Ultrafiltration Methods

Sartorius offers you a comprehensive range of ultrafiltration process methods for the concentration of your biological samples.

- Centrifugal Concentration (0.1 to 100 mL starting volume)
- Pressure Ultrafiltration (5 to 100 mL starting volume)
- Crossflow (Tangential Flow) (0.1 to 5 L starting volumes)
- Static Absorption (3 to 20 mL starting volume)

Further information about the operational methods can be found on page 8.

Typical Applications for Ultrafiltration

- Concentration | desalting of proteins, enzymes, DNA, monoclonal antibodies, immunoglobulins, viruses and nanoparticles
- Bence Jones Protein concentration from urine samples prior to capillary electrophoresis
- Forensic DNA sample concentration prior to sequencing reaction
- Peptide fractionation in FASP (filter-aided sample preparation)
- Free drug | hormone assays
- Removal of primers from PCR amplified DNA
- Removal of labeled amino acids and nucleotides
- Deproteinization of samples
- General purpose laboratory concentration and desalting of proteins, enzymes, DNA, biomolecules, viruses, antibodies and immunoglobulins

Membrane Performance Characteristics

Sartorius offers an extended range of membranes to cover the great majority of ultrafiltration requirements.

- Polyethersulfone (PES)
- Cellulose Triacetate (CTA)
- Hydrosart®

Further information about the properties of the different membrane types can be found on page 9.

Process Optimization

When the highest recoveries are crucial, particularly with solute quantities in the microgram range, Sartorius recommends considering the following tips for optimal ultrafiltration results:

- Select the lowest MWCO membrane that suits your application. For the highest recovery, choose a membrane MWCO which is at least half of the molecular weight of the solute to be retained.
- Avoid over-concentration. The smaller the final concentrate volume, the more difficult it is to achieve complete recovery. If feasible, rinse the device with one or more drops of buffer after the first concentration cycle and then recover it again.
- Pretreat the device overnight in distilled water with a passivation solution such as 5 % SDS, Tween 20 or Triton X-100. Rinse thoroughly before use.

Solute concentration for diagnostics

Ultrafiltration devices can be used in the clinical setting for the concentration and separation of disease markers, such as Bence Jones protein from urine for the diagnosis of acute multiple myeloma, and others from clinical samples, such as blood, serum, urine and cerebrospinal samples. Use of devices for these applications require dedicated *in vitro* Diagnostic (IVD) registered devices. IVD devices are only available in registered countries, according to country specific regulations. Please contact Sartorius for more information on registered countries and availability.

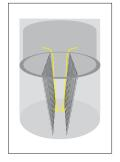


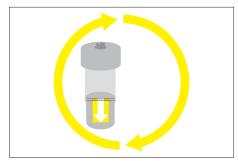
Membrane Selection Guide

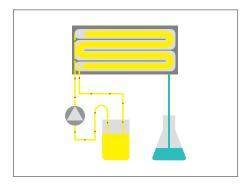
Ultrafiltration Methods

Sartorius offers you a comprehensive range of ultrafiltration process methods for the concentration of your biological samples. The guide below will help you select the most suitable device according to sample volume and available equipment, as well as your desired filtration speed and process control.











Centrifugal Concentration (0.1 to 100 mL Starting Volume)

Driven by the centrifugal force, ultrafiltration can be used to purify and concentrate proteins, nucleic acids, viruses, macromolecules and nanoparticles. This gentle process is quick to set up and offers fast filtration speeds for most solutions. Sartorius offers seven Vivaspin® devices and the Vivacell® 100 and Centrisart® 1 for protein concentration, as well as Vivacon® devices for DNA and peptide concentration | fractionation.

Pressure Ultrafiltration (5 to 100 mL Starting Volume)

Pressurized air or inert gas provide the filtration vector for ultrafiltration. To speed up the filtration process, the pressurized Vivacell® 100 or Vivaspin® 20 can be placed on an orbital laboratory shaker. Agitation helps to prevent membrane blocking and ensures high filtration speed. Vivaspin® 20 and Vivacell® 100 can be run with gas pressure. The Vivaspin® 20 can also be run by pressure-fugation, a unique Sartorius method combining gas and pressure with centrifugation. This is the fastest of all methods, providing process times that are typically 30 to 50 % faster than centrifugation.

Crossflow (Tangential Flow) (0.1 to 5 L Starting Volumes)

The sample is pumped across an ultrafiltration membrane and then returned to the original reservoir, with pressure built up in the device by a flow restrictor. The solution is progressively concentrated as solvent and micromolecules pass through the membrane into a separate filtrate vessel. Reusable Vivaflow® 50R and Vivaflow® 200, as well as disposable Vivaflow® 50, are offered for your dedicated laboratory crossflow filtration.

Static Absorption (3 to 20 mL Starting Volume)

This technique uses an absorbent cellulose pad mounted behind the ultrafiltration membrane to draw solvents and micromolecules through the membrane. The retained macromolecules thus concentrate at the bottom of the sample container. No additional equipment is needed. These devices are ideal for clinical applications like urine concentration prior to further analysis. Both Vivapore® 5 and Vivapore® 20 offer this procedure.

Membrane Performance Characteristics

Sartorius offers an extended range of membranes to cover the great majority of ultrafiltration requirements. To select the most appropriate membranes for your application please refer to the following guide. Please note however that membrane behavior and ultimate performance, largely depends on the specific characteristics of the solution being processed. Where available, alternative membranes should be tested to optimize the process performance.

Polyethersulfone (PES)

Concentration | desalting of column eluates, cell culture supernatants, etc. This is a general purpose membrane that provides excellent performance with most solutions when retentate recovery is of primary importance. PES membranes are usually preferred for their low fouling characteristics, exceptional flux and broad pH compatibility.

Cellulose Triacetate (CTA)

Free | bound drug studies and whenever the filtrate is being analyzed. High hydrophilicity and very low non-specific binding characterize this membrane. Cast without any membrane support that could trap or bind passing micro solutes, these membranes are preferred for sample cleaning and protein removal, and when high recovery from the filtrate solution is of primary importance.

Hydrosart®

Concentration | desalting of column eluates, Hydrosart® membrane evaluation prior to upscaling. Hydrosart® demonstrates the same properties as regenerated cellulose, but with the added benefit of enhanced performance characteristics and extremely low protein binding, making it the membrane of choice for applications such as concentration and desalting of immunoglobulin fractions.

Regenerated Cellulose (RC)

This is a hydrophillic membrane suitable for general samples, wiith ultra-low protein adsorption and high chemical compatability. The membrane is especially well suited to oligonucleotides and peptides. This Sartorius RC membrane has been developed uniquely for the lab ultrafiltration devices and applications, ensuring optimal performance.

Membrane Selection Guide

The molecular weight cut-off (MWCO) is the molecular weight of molecules (e.g. globular proteins) which are retained by the membrane to an extent of 90 %. Therefore, to ensure the highest recovery, select a membrane with a MWCO that represents up to half the molecular weight of the solute to be retained.

Sartorius Vivaspin® ultrafiltration units are designed to concentrate protein solutions. Therefore, the membranes in the devices are tested for the retention of proteins and not the passage of proteins into the filtrate vessel. PES and Hydrosart® membranes have support structures, which might lead to some loss of protein after passage through the membrane.

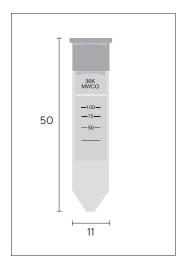
Recommended MWCO (Da	a):					· ·
Application	<5,000	10,000	30,000	50,000	100,000	>300,000
Bacteria					•	•
DNA fragments		•	•	•	-	
Enzymes	•					
Extracellular Vesicles					-	•
Growth factors	•	•				
mAB			•	•	-	
Nucleic acids	•	•	•		-	
Oligonucleotides	•					
Peptides	•					
Virus			•	-	-	
Yeast					•	

Vivaspin® 500





Please use a fixed angle rotor for 2 mL reaction vials.



100 to $500\,\mu L$ Samples

Vivaspin® 500 centrifugal filter units offer a simple, one-step procedure for sample preparation. They can effectively be used in fixed-angle rotors accepting 2.2 mL centrifuge tubes.

The patented vertical membrane design and thin channel filtration chamber (US 5,647,990) minimizes membrane fouling and provides high-speed concentrations – even with particle-loaded solutions.

Vivaspin® 500		
Concentrator capacity	Swing bucket rotor	do not use
	Fixed angle rotor	500 μL
Dimensions	Total length	50 mm
	Width	11 mm
	Active membrane area	$0.5\mathrm{cm^2}$
	Hold-up volume,	
	membrane and support	<5μL
	Dead-stop volume	5μL
Materials of construction	Body	Polycarbonate
	Filtrate vessel	Polypropylene
	Concentrator cap	Polycarbonate
	Membrane	Polyethersulfone

Typical Performance Characteristics			
	Time to concentrate up to 30× [min.] at 20 °C and solute recovery [%]		
Rotor	Fixed angle		
Centrifugal force	12,000 g		
Start volume	500 µL		
	Min.	Rec.	
Aprotinin 0.25 mg/mL (6,500 MW) 3,000 MWCO PES	30	96%	
BSA 1.0 mg/mL (66,000 MW) 5,000 MWCO PES 10,000 MWCO PES 30,000 MWCO PES	15 5 5	96% 96% 96%	
IgG 0.25 mg/mL (160,000 MW) 30,000 MWCO PES 50,000 MWCO PES 100,000 MWCO PES	10 10 10	96% 96% 96%	

Vivaspin® 500 Polyethersulfone	Qty./Pkg.	Prod. No.
3,000 MWCO	25	VS0191
3,000 MWCO	100	VS0192
5,000 MWCO	25	VS0111
5,000 MWCO	100	VS0112
10,000 MWCO	25	VS0101
10,000 MWCO	100	VS0102
30,000 MWCO	25	VS0121
30,000 MWCO	100	VS0122
50,000 MWCO	25	VS0131
50,000 MWCO	100	VS0132
100,000 MWCO	25	VS0141
100,000 MWCO	100	VS0142
300,000 MWCO	25	VS0151
300,000 MWCO	100	VS0152
1,000,000 MWCO	25	VS0161
1,000,000 MWCO	100	VS0162
0.2 μm	25	VS0171
0.2 μm	100	VS0172

Visit us at www.sartorius.com/Vivaspin500 to get additional info. Find instructions on how to use Vivaspin® 500 for

- Desalting and buffer exchange
- Preparation of biological nanoparticles and medical nanocarriers
- Concentration and purification of viruses
- Urine protein concentration
- Concentration to a predefined volume
- Concentration of diluted samples with increased recovery

Vivaspin® 2

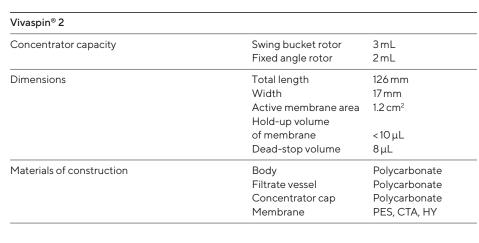


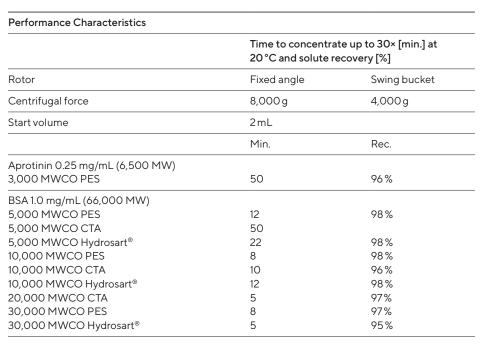
0.4 to 2 mL Samples

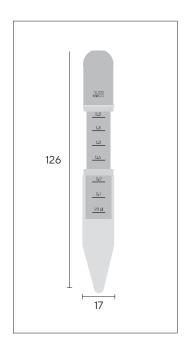
The Vivaspin® 2 bridges the gap between the $500\,\mu\text{L}$ and $4\,\text{mL}$ centrifugal concentrators. This device combines the speed of the classic Vivaspin® products with low internal surface and membrane area for superior recoveries from very dilute solutions.

Available with a choice of PES, Cellulose Triacetate or Hydrosart® membranes, Vivaspin® 2 offers the highest flexibility for process optimization.

Also unique to Vivaspin® 2 is the choice of directly pipetting the concentrate from the dead-stop pocket built into the bottom of the concentrator, or alternatively reverse spinning into the concentrator cap. Both methods result in near total concentrate recoveries.

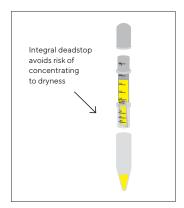







Typical Performance Characteristics			
		ntrate up to 30× [min.] at te recovery [%]	
Rotor	Fixed angle		
Centrifugal force	5,000 g		
Start volume	2mL		
	Min.	Rec.	
IgG 0.25 mg/mL (160,000 MW)			
20,000 MWCO CTA	6	97%	
30,000 MWCO PES	10	96%	
50,000 MWCO PES	10	96%	
100,000 MWCO PES	8	95%	

Vivaspin® 2 Polyethersulfone	Qty./Pkg.	Prod. No.
3,000 MWCO	25	VS0291
3,000 MWCO	100	VS0292
5,000 MWCO	25	VS0211
5,000 MWCO	100	VS0212
10,000 MWCO	25	VS0201
10,000 MWCO	100	VS0202
30,000 MWCO	25	VS0221
30,000 MWCO	100	VS0222
50,000 MWCO	25	VS0231
50,000 MWCO	100	VS0232
100,000 MWCO	25	VS0241
100,000 MWCO	100	VS0242
300,000 MWCO	25	VS0251
300,000 MWCO	100	VS0252
1,000,000 MWCO	25	VS0261
1,000,000 MWCO	100	VS0262
0.2 μm	25	VS0271
0.2 μm	100	VS0272



PES, CTA, or Hydrosart® membranes; Filtrate container fits standard 15 mL tube carriers



Direct pipette recovery or choice of reverse spinning concentrator into sample cap

Vivaspin® 2 Cellulose Triacetate	Qty./Pkg.	Prod. No.
10,000 MWCO	25	VS02V1
10,000 MWCO	100	VS02V2
20,000 MWCO	25	VS02X1
20,000 MWCO	100	VS02X2

Vivaspin® 2 Hydrosart®	Qty./Pkg.	Prod. No.
2,000 MWCO	25	VS02H91
2,000 MWCO	100	VS02H92
5,000 MWCO	25	VS02H11
5,000 MWCO	100	VS02H12
10,000 MWCO	25	VS02H01
10,000 MWCO	100	VS02H02
30,000 MWCO	25	VS02H21
30,000 MWCO	100	VS02H22

Ordering Tips

- Choose a membrane pore size at least 50 % smaller than the size of the molecule to be retained.
- It is usually best to select polyethersulfone membranes to achieve the fastest concentrations.
- Usually choose cellulose triacetate for protein removal or ultrafiltrate recovery.
- Usually choose Hydrosart® membranes for the highest recovery with Ig fractions.

Visit us at www.sartorius.com/Vivaspin2 to get additional info. Find instructions on how to use Vivaspin® 2 for

- Desalting and buffer exchange
- Preparation of biological nanoparticles and medical nanocarriers
- Concentration and purification of viruses
- Urine protein concentration
- Concentration of diluted samples with increased recovery
- Sample preparation for radio immunoassay

Centrisart® 1



Centrisart® 1* is a ready-to-use unit for small-volume, centrifugal ultrafiltration to separate proteins from low molecular weight substances in biological samples.

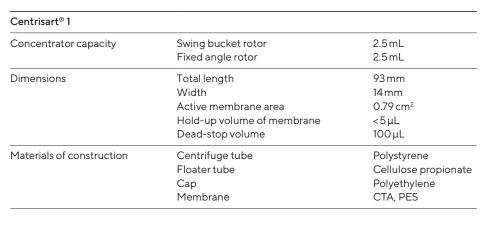
Centrisart® 1 features a unique design that enables ultrafiltration in the direction opposite to centrifugal force. This is so effective in preventing premature blockage of the filter that even whole blood samples can be deproteinized.

The ultrafiltrate is collected in the floatering filtrate tube, where it is readily accessible without disassembly.

Centrisart® 1 is ideal for the following applications:

- Drug binding studies
- Determination of metabolites in serum
- Protein removal from blood samples
- Cleaning of liposomes
- Virus removal

Specifications

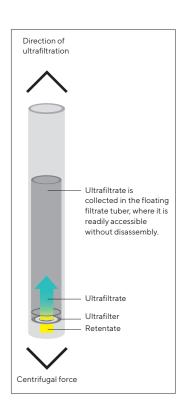


Typical Performance Characteristics

	Time to filter 50% of sample volume	Time to filter 90 % of sample volume	Passage of test molecule
BSA 1.0 mg/mL (66,000 MW)			
5,000 MWCO	300 min	N A	0%
10,000 MWCO	35 min	80 min	2%
20,000 MWCO	9 min	20 min	2%
IgG 0.25 mg/mL (160,000 MW)	13 min	35 min	3%
IBlue Dextran 0.1 mg/mL (2,000,000 MW)			
300,000 MWCO	9 min	25 min	28%

2.5 mL samples were loaded into each device. The devices were centrifuged at 2,000 g until the required filtrate volumes had been reached.

Devices can be used in conical or flat bottom centrifuge adaptors.



 $^{^{\}star}$ Centrisart is a registered trademark in the U.S. and the European Union

	Qty./Pkg.	Prod. No.
5,000 MWCO CTA	12	13229E
10,000 MWCO CTA	12	13239E
20,000 MWCO CTA	12	13249E
100,000 MWCO PES	12	13269E*
300,000 MWCO PES	12	13279E

 $^{^*}$ IVD device article code available only in IVD registered countries, according to country specific regulations

References

P. Nebinger and M. Koel: Determination of acyclovir by ultrafiltration and high-performance liquid chromatography.

J. Chromatography 619, 342-344 (1993)

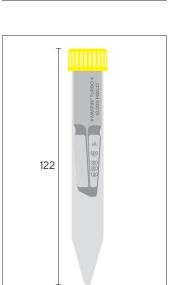
F. da Fonseca-Wollheim, K.-G. Heinze, K. Lomsky and H. Schreiner:
Serum ultrafiltration for the elimination of endogenous interfering substances in creatinine determination.
J. Clin. Chem. Clin. Biochem. 26, 523–525 (1988)

R. H. Christenson, S. D. Studenberg, S. Beck-Davis and F. A. Sedor: Digoxin-like immunoreactivity eliminated from serum by centrifugal ultrafiltration before fluorescence polarization immunoassay of digoxin. Clinical Chemistry 33, 606-608 (1987)

Visit us at wwww.sartorius.com/en/products/lab-filtration-purification/ultrafiltration-devices to get additional info.
Find instructions on how to use Centrisart® I for the high recovery of cationised protein.

Vivaspin® Turbo 4 PES





17

2 to 4 mL Samples

Vivaspin® Turbo 4 PES is the newest member of the ultrafiltration family and allows the fastest sample concentration with the highest recoveries. This device can handle up to 4 mL sample volumes in swing bucket and fixed angle rotors that accept 15 mL conical bottom centrifuge tubes.

The Vivaspin® Turbo 4 PES optimized design and sleek internal profile ensure maximum process speeds all the way down to the last few microliters, resulting in more than 100-fold concentration.

The UV joining technology ensures smooth joint transition between the membrane and the plastic housing – allowing removal of the entire concentrated sample from the unique, pipette tip-friendly dead-stop pocket.

Vivaspin® Turbo 4 PES		
Concentrator capacity	Swing bucket rotor Fixed angle rotor	4mL 4mL
Dimensions	Total length Width Active membrane area Hold-up volume of membrane Dead-stop volume swing bucket rotor Dead-stop volume fixed angle rotor (25°)	122.5 mm 17 mm 3.2 cm ² <10 μL 40 μL
Materials of construction	Body Filtrate vessel Concentrator cap Membrane	Styrene butadiene copolymere Polypropylene Polypropylene Polyethersulfone

Typical Performance Characteri	stics			
		oncentrate up to solute recovery		
Rotor	Swing bud	Swing bucket		le (25°)
Centrifuge speed	4,000 g*		7,500 g*	
Start volume	4mL		4mL	
	Min.	Rec.	Min.	Rec.
Cytochrome c (12,400 MW)				
3,000 MWCO PES	60	98%	80	96%
5,000 MWCO PES	40	95%	50	94%
Lysozyme (14,300 MW)				
3,000 MWCO PES	65	95%	70	93%
5,000 MWCO PES	50	94%	60	92%
a-Chymotrypsin (25,000 MW)				
10,000 MWCO PES	10	95%	8	95%
BSA (66,000 MW)				
10,000 MWCO PES	10	98%	7	97%
30,000 MWCO PES	8	96%	6	97%

^{* 3,000}g for 100K MWCO devices in swing bucket centrifuge, 5,000 g for 100K devices in fixed angle centrifuge.

Performance Characteristic	s			
		Time to concentrate up to 30× [min.] at 20 °C and solute recovery [%]		
	Min.	Rec.	Min.	Rec.
IgG (160,000 MW)				
30,000 MWCO PES	18	94%	13	92%
50,000 MWCO PES	16	93%	12	90%
100,000 MWCO PES*	17	94%	13	92%

^{*3,000} g swing-out | 5,000 g fixed angle

Vivaspin® Turbo 4 Polyethersulfone	Qty./Pkg.	Prod. No.
3,000 MWCO	25	VS04T91
3,000 MWCO	100	VS04T92
5,000 MWCO	25	VSO4T11
5,000 MWCO	100	VSO4T12
10,000 MWCO	25	VS04T01
10,000 MWCO	100	VS04T02
10,000 MWCO	25	VS04T01IVD**
10,000 MWCO	100	VS04T02IVD**
30,000 MWCO	25	VS04T21
30,000 MWCO	100	VSO4T22
50,000 MWCO	25	VS04T31
50,000 MWCO	100	VS04T32
100,000 MWCO	25	VS04T41
100,000 MWCO	100	VS04T42

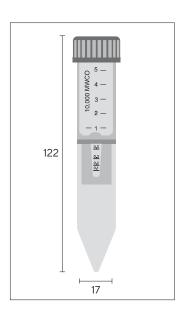
 $^{^{**}\,\}mathsf{IVD}\,\mathsf{device}\,\mathsf{article}\,\mathsf{codes}\,\mathsf{available}\,\mathsf{only}\,\mathsf{in}\,\mathsf{IVD}\,\mathsf{registered}\,\mathsf{countries},\mathsf{according}\,\mathsf{to}\,\mathsf{country}\,\mathsf{specific}\,\mathsf{regulations}$

Visit us at www.sartorius.com/VivaspinTurbo4 to get additional info. Find instructions on how to use Vivaspin® Turbo 4 PES for

- Desalting and buffer exchange
- Preparation of biological nanoparticles and medical nanocarriers
- Concentration and purification of viruses
- Urine protein concentration
- Separation of proteins and metabolites for disease detection

Vivaspin® 6





2 to 6 mL Samples

Vivaspin® 6 concentrators have been developed to offer increased volume flexibility and performance.

Vivaspin® 6 can process an impressive 6 mL in either swing bucket or fixed angle rotors accepting standard 15 mL conical bottom centrifuge tubes.

The Vivaspin® 6 features twin vertical membranes for unparalleled filtration speeds and more than 100-fold concentration. The remaining volume is easy to read off the printed graduations on the side of the concentrator and the modified dead-stop pocket further simplifies direct pipette recovery of the final concentrate.

Vivaspin® 6		
Concentrator capacity	Swing bucket rotor Fixed angle rotor	6 mL 6 mL
Dimensions	Total length Width Active membrane area Hold-up volume of membrane Dead-stop volume	122 mm 17 mm 2.5 cm ² <10 μL 30 μL
Materials of construction	Body Filtrate vessel Concentrator cap Membrane	Polycarbonate Polycarbonate Polypropylene Polyethersulfone

Typical	Dorformanco	Characteristics
ivbicai	Performance	Characteristics

		ntrate up to 30× te recovery [%]	[min.] at			
Rotor	Swing bucket		Fixed angle [25°]			
Centrifuge speed	4,000 g		8,000g*			
Start volume	6mL		6mL			
	Min.	Rec.	Min.	Rec.		
Cytochrome c 0.25 mg/mL (12,400 MW) 5,000 MWCO PES	-	-	90	97%		
BSA 1.0 mg/mL (66,000 MW) 5,000 MWCO PES 10,000 MWCO PES 30,000 MWCO PES	20 13 12	98% 98% 98%	12 10 9	98% 98% 97%		
IgG 0.25 mg/mL (160,000 MW) 30,000 MWCO PES 50,000 MWCO PES 100,000 MWCO PES	18 17 15	96% 96% 91%	15 14 12	95% 95% 91%		
Latex beads 0.004% in DMEM + 10% FCS (0.055 µm) 300,000 MWCO PES	-	-	25	99%		
Latex beads 0.004% in DMEM + 10% FCS (0.24 μm) 1,000,000 MWCO PES	-	-	4	99%		
Yeast 1.0 mg/mL (S. Cerevisiae) 0.2 µm PES	4	97%	3	97%		

^{* 6,000} g for 100K MWCO devices

Vivaspin® 6 Polyethersulfone	Qty./Pkg.	Prod. No.
3,000 MWCO	25	VS0691
3,000 MWCO	100	VS0692
5,000 MWCO	25	VS0611
5,000 MWCO	100	VS0612
10,000 MWCO	25	VS0601
10,000 MWCO	100	VS0602
10,000 MWCO	25	VS0601IVD*
10,000 MWCO	100	VS0602IVD*
30,000 MWCO	25	VS0621
30,000 MWCO	100	VS0622
50,000 MWCO	25	VS0631
50,000 MWCO	100	VS0632
100,000 MWCO	25	VS0641
100,000 MWCO	100	VS0642
300,000 MWCO	25	VS0651
300,000 MWCO	100	VS0652
1,000,000 MWCO	25	VS0661
1,000,000 MWCO	100	VS0662
0.2 μm	25	VS0671
0.2 μm	100	VS0672

 $^{{}^{\}star}\text{IVD device article codes available only in IVD registered countries, according to country specific regulations}$

Visit us at www.sartorius.com/Vivaspin6 to get additional info. Find instructions on how to use Vivaspin® 6 for

- Desalting and buffer exchange
- Preparation of biological nanoparticles and medical nanocarriers
- Concentration and purification of viruses
- Urine protein concentration
- Concentration of diluted samples with increased recovery


Vivaspin® 15R



116



Spin



Recover

2 to 15 mL Samples

Vivaspin® 15R is designed for initial sample volumes of 2 to 15 mL and features a modified regenerated cellulose membrane; Hydrosart®. This membrane is ideal where extremely high recovery with very low adsorption is needed. Examples of these applications include desalting and concentration of lg fractions.

Advantages

- Ultimate recovery with low adsorption (95-98%)
- Exceptionally fast concentration time (30 x in 15 min.)
- Convenient application protocol with easy handling
- Easy scale-up to 0.1 to 5 L with Vivaflow® 50R or 200 with Hydrosart® membranes
- Very low hold-up volume (< 20 μL)

Specifications

Vivaspin® 15R		
Concentrator capacity	Swing bucket rotor Fixed angle rotor	15 mL 12.5 mL
Dimensions	Total length Width Active membrane area Hold-up volume of membrane Dead-stop volume	116 mm 30 mm 3.9 cm ² <20 µL 30 µL
Materials of construction	Body Filtrate vessel Concentrator cap Membrane	Polycarbonate Polypropylene Polypropylene Hydrosart®

Typical Performance Characteristics

		oncentrate up to I solute recovery		
Rotor	Swing bucket		Fixed ang	le [25°]
Centrifuge speed	3,000 g		6,000g	
Start volume	15 mL		12.5 mL	
	Min.	Rec.	Min.	Rec.
Aprotinin 0.1 mg/mL* (6,500 MV 5,000 MWCO	N) 47	95%	45	95%
Cytochrome c 0.25 mg/mL* (12,400 MW)				
5,000 MWCO	45	96%	45	96%
10,000 MWCO	25	94%	18	94%
α-Chymotrypsin 0.25 mg/mL* (25,000 MW)				
5,000 MWCO	50	98%	45	98%
10,000 MWCO	25	98%	18	98%
Ovalbumin 1.0 mg/mL* (45,000 MW)				
10,000 MWCO	20	98%	14	98%
30,000 MWCO	15	94%	12	94%

Performance Characteristics				
	Time to concentrate up to 30× [min.] at 20 °C and solute recovery [%]			
	Min.	Rec.	Min.	Rec.
BSA 1.0 mg/mL* (66,000 MW) 30,000 MWCO	18	98%	15	98%
IgG 0.1 mg/mL* in DMEM (160,000 MW)				
30,000 MWCO	30	98%	25	96%

 $^{^\}star$ proteins other than IgG made up in 50 mM potassium phosphate, 150 mM sodium chloride, pH 7.4

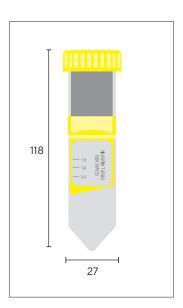
Vivaspin® 15R Hydrosart®	Qty./Pkg.	Prod. No.
2,000 MWCO	12	VS15RH91
2,000 MWCO	48	VS15RH92
5,000 MWCO	12	VS15RH11
5,000 MWCO	48	VS15RH12
10,000 MWCO	12	VS15RH01
10,000 MWCO	48	VS15RH02
30,000 MWCO	12	VS15RH21
30,000 MWCO	48	VS15RH22

Visit us at www.sartorius.com/Vivaspin15R to get additional info. Find instructions on how to use Vivaspin® 15R for

- Desalting and buffer exchange
- Preparation of biological nanoparticles and medical nanocarriers
- Concentration and purification of viruses
- Urine protein concentration
- Concentration of diluted samples with increased recovery

Vivaspin® Turbo 15 PES





4 to 15 mL Samples

Vivaspin® Turbo 15 enables the fastest sample concentration with the highest recoveries. This device can handle a sample volume of up to 110 or 15 mL in fixed angle or swing bucket rotors that accept 50 mL conical bottom centrifuge tubes.

The optimized design and sleek internal profile of Vivaspin® Turbo 15 ensure maximum process speeds all the way down to the last few microliters, which results in more than 100-fold concentration.

The UV joining technology ensures smooth joint transition between the membrane and the plastic housing – allowing removal of the entire sample concentrated in the unique, pipette-friendly dead-stop pocket.

Vivaspin® Turbo 15 PES		
Concentrator capacity	Swing bucket rotor	15 mL
	Fixed angle rotor (25°)	9 mL
Dimensions	Total length (concentrator insert) 77 mm
	Total length (in tube with cap)	118 mm
	Diameter (concentrator insert)	27 mm
	Active membrane area	7.2 cm ²
	Hold-up volume of membrane	<10 µL
	Dead-stop volume for	
	swing-bucket rotor	100 µL
	Dead-stop volume for	
	fixed-angle rotor	60 µL
Materials of construction	Body	Styrene butadiene
		copolymer
	Filtrate vessel	Polypropylene
	Concentrator cap	Polypropylene
	Membrane	Polyethersulfone (PES)

Typical Performance Characteristics						
	Time to concentrate up to 20× [min.] at 20 °C and solute recovery [%]					
Rotor	Swing buck	Swing bucket Fixed angle [25°]				
Centrifuge speed	4,000 g*		4,000 g*			
Start volume	15 mL		9mL			
	Min.	Rec.	Min.	Rec.		
Cytochrome c* (12,400 MW) 5,000 MWCO PES	30	98%	50	98%		
Lysozyme* (14,300 MW) 5,000 MWCO PES	33	96%	50	96%		
α-Chymotrypsin** (25,000 MW) 10,000 MWCO PES	10	95%	10	95%		
BSA** (66,000 MW) 10,000 MWCO PES 30,000 MWCO PES	10 8	99 % 98 %	10 10	99 % 98 %		

 $^{*2,000\,}g$ for 100K MWCO devices

		Time to concentrate up to 20× [min.] at 20 °C and solute recovery [%]			
	Min.	Rec.	Min.	Rec.	
IgG** (160,000 MW)					
30,000 MWCO PES	23	95%	17	95%	

^{* 0.25} mg/mL ** 1 mg/mL

Vivaspin® Turbo 15 Polyethersulfone	Qty./Pkg.	Prod. No.
3,000 MWCO	12	VS15T91
3,000 MWCO	48	VS15T92
5,000 MWCO	12	VS15T11
5,000 MWCO	48	VS15T12
10,000 MWCO	12	VS15T01
10,000 MWCO	48	VS15T02
10,000 MWCO	12	VS15T01IVD***
10,000 MWCO	48	VS15T02IVD***
30,000 MWCO	12	VS15T21
30,000 MWCO	48	VS15T22
50,000 MWCO	12	VS15T31
50,000 MWCO	48	VS15T32
100,000 MWCO	12	VS15T41
100,000 MWCO	48	VS15T42

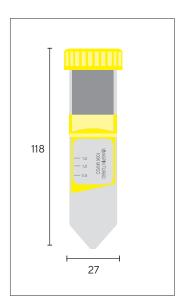
 $^{^{\}star\star\star\star}\,\text{IVD device article codes available only in IVD registered countries, according to country specific regulations}$

Visit us at www.sartorius.com/VivaspinTurbo15 to get additional info. Find instructions on how to use Vivaspin® Turbo 15 for

- Desalting and buffer exchange
- Preparation of biological nanoparticles and medical nanocarriers
- Concentration and purification of viruses
- Urine protein concentration
- Concentration of diluted samples with increased recovery
- Concentration to a predefined volume
- Depyrogenation of the ultrafiltration devices
- Concentration of mammalian cell culture supernatants

Vivaspin® Turbo 15 RC





4 to 15 mL Samples

Vivaspin® Turbo 15 RC allows fastest sample concentration with highest recoveries. This device can handle up to 11 or 15 mL sample volumes in fixed angle or swing bucket rotors accepting 50 mL centrifuge tubes.

The Vivaspin® Turbo 15 RC optimized design and sleek internal profile ensure maximum process speeds right the way down to the last few micro litres leading to more than 100-fold concentration. The hydrophillic regenerated cellulose (RC) is suitable for general samples, with ultra-low protein absorbtion and high chemical compatability. The membrane is especially well suited to oligonucleotides and peptides and has been developed uniquely for lab ultrafiltration applications.

The solvent free heat weld technology allows for a smooth transition between the membrane and plastic housing, providing complete sample recovery from the unique pipette friendly dead stop pocket. Combined with the PES counterpart the Vivaspin® Turbo range offers the best membrane, whatever the sample.

Vivaspin® Turbo 15 PES						
Concentrator capacity	Swing bucket rotor Fixed angle rotor (25°)	15 mL 9 mL				
Dimensions	Total length (concentrator insert Total length (in tube with cap)	Total length (concentrator insert) 77 mm Total length (in tube with cap) 118 mm				
	Diameter (concentrator insert)	27 mm				
	Active membrane area	8.1 cm ²				
	Hold-up volume of membrane Dead-stop volume for	<10 µL				
	swing-bucket rotor Dead-stop volume for	100 µL				
	fixed-angle rotor	60 µL				
Materials of construction	Body	Styrene butadiene copolymer				
	Filtrate vessel	Polypropylene				
	Concentrator cap	Polypropylene				
	Membrane	Regenerated Cellulose (RC)				

Typical Performance Characteristics						
		Time to concentrate up to 20× [min.] at 20°C and solute recovery [%]				
Rotor	Swing buc	ket	Fixed ang	le [25°]		
Centrifuge speed	4,000 g**	k	6,000 g			
Start volume	15 mL		11 mL			
	Min.	Rec.	Min.	Rec.		
Cytochrome c* (12,400 MW) 5 MWCO RC	23	94%	37	92%		
Lysozyme* (14,300 MW) 5 MWCO RC	23	94%	37	89%		
α-Chymotrypsin** (25,000 MW) 10 MWCO RC	7	93%	9	92%		
BSA** (66,000 MW) 10 MWCO RC** 30 MWCO RC*	8	94% 96%	10 4	98% 93%		
Gamma Globulin (160,000 MW))					
50 MWCO RC** 100 MWCO RC**	17 18	95 % 89 %	11 12	96 % 89 %		

^{* 0.25} mg/mL ** 1 mg/mL *** 3,000 g for 100K MWCO devices

Vivaspin® Turbo 15 Regenerated Cellulose	Qty./Pkg.	Prod. No.
5,000 MWCO	12	VS15TR11
5,000 MWCO	48	VS15TR12
10,000 MWCO	12	VS15TRO1
10,000 MWCO	48	VS15TRO2
30,000 MWCO	12	VS15TR21
30,000 MWCO	48	VS15TR22
50,000 MWCO	12	VS15TR31
50,000 MWCO	48	VS15TR32
100,000 MWCO	12	VS15TR41
100,000 MWCO	48	VS15TR42

Visit us at www.sartorius.com/VivaspinTurbo15 to get additional info. Find instructions on how to use Vivaspin® Turbo 15 for

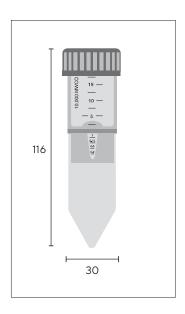
- Desalting and buffer exchange
- Preparation of biological nanoparticles and medical nanocarriers
- Concentration and purification of viruses
- Urine protein concentration
- Concentration of diluted samples with increased recovery
- Concentration to a predefined volume
- Depyrogenation of the ultrafiltration devices

Vivaspin® 20





Air pressure controller, VCA002



5 to 20 mL Samples

Vivaspin® 20 centrifugal concentrators have been developed to offer increased volume flexibility and performance.

Vivaspin® 20 handles up to 140 or 20 mL in fixed angle or swing bucket rotors that accept 50 mL conical bottom centrifuge tubes. Featuring twin vertical membranes for unparalleled filtration speeds, the Vivaspin® 20 can achieve more than 100-fold concentrations. The remaining volume is easy to read off the printedgraduations on the side of the concentrator and the modified dead-stop pocket further simplifies direct pipette recovery of the final concentrate.

More Process Flexibility

Vivaspin® 20 is available with unique accessories and operating methods that are designed to provide more process flexibility and further time savings.

Gas Pressure Filtration

When an appropriate centrifuge is unavailable or for single sample processing, Vivaspin® 20 can be filled with up to 15 mL and then pressurized for bench-top concentration. For even faster processing, gas pressure can be combined with centrifugal force. "Pressure-fugation" is particularly suitable for difficult or viscous samples, such as serum, or for use of a low process temperature, which reduces filtration speed, and generally when minimum process time is essential.

Vivaspin® 20			
Concentrator capacity	Swing bucket rotor	20 mL	
	Fixed angle rotor	14 mL	
	With pressure head	15 mL	
Dimensions	Total length	116 mm	
		125 mm with pressure head	
	Width	30 mm	
	Active membrane area	6.0 cm²	
	Hold-up volume of membrane	<20 µL	
	Dead-stop volume	50 μL	
Materials of construction	Body	Polycarbonate	
	Filtrate vessel	Polycarbonate	
	Concentrator cap	Polypropylene	
	Pressure head	Acetal Aluminum	
	Membrane	Polyethersulfone	

Typical Performance Characteristics						
Time to concentrate up to 30× [min.] at 20 °C and solute recovery [%]						
Mode	Centrifuge	Centrifuge	Bench top	Press-fuge		
Rotor	Swing bucket	Fixed angle [25	o"] Pressure	Swing bucket		
Centrifugal speed pressure	4,000 g*	6,000 g	4 bar	3,000 g* + 4 bar		
Start volume	20 mL	14 mL	10 mL	10 mL		

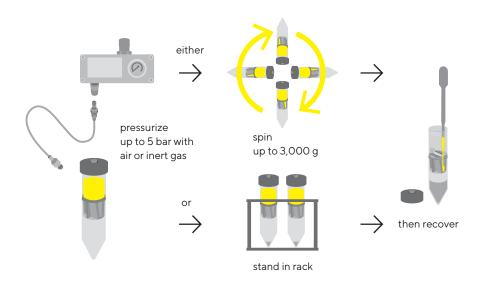
 $^{^{\}star}\,3,\!000\,g\,for\,100K\,devices\,in\,swing\,bucket\,centrifuge,\,2,\!000\,g\,for\,pressure-fuge\,devices\,in\,swing\,bucket$

Typical Performance Characteristics								
	Time to concentrate up to 30× [min.] at 20°C and solute recovery [%]							
	Min.	Rec.	Min.	Rec.	Min.	Rec.	Min.	Rec.
Cytochrome c 0.25 mg/mL (12,400 MW)								
3,000 MWCO PES	110	97%	180	96%	60	96%	-	-
BSA 1.0 mg/mL (66,000 MW) 5,000 MWCO PES 10,000 MWCO PES 30,000 MWCO PES	23 16 13	99 % 98 % 98 %	29 17 15	99 % 98 % 98 %	50 32 32	98% 97% 97%	14 8 8	98 % 97 % 97 %
IgG 0.25 mg/mL (160,000 MW) 30,000 MWCO PES 50,000 MWCO PES 100,000 MWCO PES	27 27 25	97% 96% 91%	20 22 20	95% 95% 90%	46 46 42	94% 93% 88%	13 13 12	97 % 96 % 94 %
Latex beads 0.004% in DMEM +10% FCS (0.055 µm) 300,000 MWCO PES	20	99%	35	99%	10	99%	-	-
Latex beads 0.004% in DMEM + 10% FCS (0.24μm) 1,000,000 MWCO PES	4	99%	12	99%	4	99%	-	_
Yeast 1.0 mg/mL (S. Cerevisiae) 0.2 µm PES	15	95%	5	95%	20	95%	2	95%

Vivaspin® 20 Polyethersulfone	O Polyethersulfone Qty./Pkg.	
3,000 MWCO	12	VS2091
3,000 MWCO	48	VS2092
5,000 MWCO	12	VS2011
5,000 MWCO	48	VS2012
10,000 MWCO	12	VS2001
10,000 MWCO	48	VS2002
10,000 MWCO	12	VS2001IVD*
10,000 MWCO	48	VS2001IVD*
30,000 MWCO	12	VS2021
30,000 MWCO	48	VS2022
50,000 MWCO	12	VS2031
50,000 MWCO	48	VS2032
100,000 MWCO	12	VS2041
100,000 MWCO	48	VS2042
300,000 MWCO	12	VS2051
300,000 MWCO	48	VS2052
1,000,000 MWCO	12	VS2061
1,000,000 MWCO	48	VS2062
0.2μm	12	VS2071
	48	VS2072

 $^{^{\}star}\,\text{IVD device article codes available only in IVD registered countries, according to country specific regulations}$

Vivaspin® 20 Accessories	Qty./Pkg.	Prod. No.
Air pressure controller (APC)	1	VCA002
Charge valve for pressure head	1	VCA005
Diafiltration cups	12	VSA005
Female coupling	1	VCA010
Male coupling	1	VCA011
Replacement extension line (4 mm pneumatic tubing, 3 m)	1	VCA012
Vivaspin® 20 pressure head	1	VCA200



Using the Vivaspin® 20 pressure head

Visit us at www.sartorius.com/Vivaspin20 to get additional info. Find instructions on how to use Vivaspin® 20 for

- Desalting and buffer exchange
- Preparation of biological nanoparticles and medical nanocarriers
- Concentration and purification of viruses
- Urine protein concentration
- Concentration of diluted samples with increased recovery
- The workflow in protein research laboratories

Vivaclear Centrifugal Filters



Vivaclear centrifugal filters are disposable microfiltration devices for the fast and reliable clarification | filtration of biological samples in the range 100 to 500 μ L. They can be used in fixed angle rotors accepting 2.2 mL centrifuge tubes.

Product Features

- High-flux polyethersulfone membrane
- 0.8 µm pore size
- Low hold-up volume (< 5 μL)
- Fast and reproducible performance

Applications

- Clarification of samples before loading in Vivapure® protein purification spin columns
- Removal of particles and precipitates
- Filtration of plasma and serum
- Filtration of cells or cell debris

Specifications

Vivaclear Centrifugal Filters			
Rotor	40 - 45° fixed angle rotor		
Pore size	0.8 µm		
Dimensions	Total length	43 mm	
	Filtrate collection tube Ø	11 mm	
	Active membrane area	0.34 cm ²	
	Hold-up volume,		
	membrane plus support	<5μL	
	Maximum RCF	2,000 g	
Materials of construction	Body	Polypropylene	
	Membrane	Polyethersulfone	
	Filtrate collection tube	Polypropylene	

Ordering Information

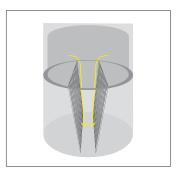
	Qty./Pkg.	Prod. No.
Vivaclear Mini 0.8 μm PES	100	VK01P042

Vivacell 100

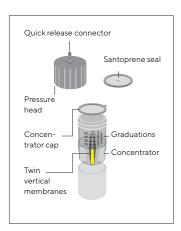




Air pressure controller, VCA002



Patented vertical membrane design



Filtrate container fits standard 250 mL rotors

20 to 100 mL Samples

Vivacell 100 is a unique and innovative concentrator for volumes from 20 to 100 mL, and utilizes pressure, centrifuge or pressure-shake to rapidly concentrate even samples with very high particle loads.

Vivacell 100 is designed for centrifugal concentration of samples up to 100 mL, which makes it the largest centrifugal device available. At the same time, its design allows for a maximum centrifugal force of 2,000 g to be used for even faster concentration. The patented vertical membrane design ensures the highest performance and unmatched flexibility.

Vivacell 100 Utilizes:

- Pressure
- Centrifuge
- Pressure-shake

Vivacell 100, when used as a centrifugal device, fits swng bucket rotors that accept 250 mL bottles.

Vivacell 100 units can also be used for single or extremely sensitive samples in the pressurized mode only and left on a bench or placed on an orbitallaboratory shaker for faster concentration. It can also be kept in a pressurized mode in the refrigerator. Pressurized handling is facilitated by the use of quick connectors. In whichever mode Vivacell 100 is used, the vertical membrane design inhibits membrane fouling, while the built in dead-stop impedes concentration to dryness and loss of sample.

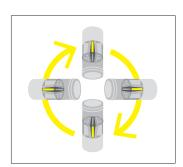
Vivacell 100		
Concentrator capacity	Swing bucket rotor With pressure head	90 mL 98 mL
Dimensions	Total length Width	123 mm centrifugal 197 mm with pressure head 62 mm
	Active membrane area	23.5 cm ²
	Hold-up volume of membrane	<250 μL
	Dead-stop volume	350μL
Operating requirements	Rotor type Rotor cavity	Swing-bucket To fit 250 mL (62 mm) centrifuge bottles (maximum cavity depth 105 mm)
	Maximum speed	2,000 g
	Maximum pressure	5 bar (75 psi)
Materials of construction	Body	Polycarbonate
	Filtrate vessel	Polycarbonate
	Concentrator cap	Polypropylene
	Pressure head seal	TPE-V
	Pressure head	Acetal
	Membrane	Polyethersulfone

Typical Performance Characteristics				
	Time to concentrate up to 30× [min.] at 20 °C			
90 mL Start volume	Centrifuge (swing bucket,	Pressure (4 bar)		Solute recovery
	2,000 g)	No agitation	Orbital shake	%
BSA 1.0 mg/mL (66,000 MW) 5,000 MWCO PES 10,000 MWCO PES 30,000 MWCO PES	22 16 16	75 60 60	25 20 20	96 % 96 % 94 %
lgG 0.25 mg/mL (160,000 MW) 50,000 MWCO PES 100,000 MWCO PES	20 20	70 85	30 30	94% 90%
Latex beads 0.004% in DMEM + 10% FCS (0.055 µm) 300,000 MWCO PES	35	-	120	99%
Latex beads 0.004% in DMEM + 10% FCS (0.24 µm) 1,000,000 MWCO* PES	4	5	4	99%

 $^{^{\}star}$ 2,000g in centrifuge, 2 bar (29 psi) pressure

Vivacell 100 Polyethersulfone with Polypropylene Concentrator Cap	Qty./Pkg.	Prod. No.
5,000 MWCO	2	VC1011
5,000 MWCO	10	VC1012
10,000 MWCO	2	VC1001
10,000 MWCO	10	VC1002
30,000 MWCO	2	VC1021
30,000 MWCO	10	VC1022
50,000 MWCO	2	VC1031
50,000 MWCO	10	VC1032
100,000 MWCO	2	VC1041
100,000 MWCO	10	VC1042
300,000 MWCO	2	VC1051
300,000 MWCO	10	VC1052
1,000,000 MWCO	2	VC1061
1,000,000 MWCO	10	VC1062
0.2 μm	2	VC1071
0.2 μm	10	VC1072
-		-

Vivacell 100 Accessories	Qty./Pkg.	Prod. No.
Air pressure controller (APC), complete with pressure gauge, regulator, over-pressure safety valve, female connector, 1 m extension line (4 mm pressure tubing) with male and female connectors and 1 m of 6 mm inlet tubing	1	VCA002
Female coupling	1	VCA010
Male coupling	1	VCA011
4 mm pressure tubing (3 m)	1	VCA012
Replacement extension line (4 mm pneumatic tubing, 3 m)	10	VCA014
Vivacell 100 pressure head with seals (5x)	1	VCA800



Centrifuge

use with polypropylene concentrator cap in swing out rotor

- Process convenience
- Low shear, non-foaming
- Less visual control



Pressure

use with pressure head VCA800


- Simplicity and the highest process control
- Ideal for refrigerated use
- Slower concentrations



Pressure-Shake


use with pressure head VCA800

- Speed and process control
- Ideal for single samples

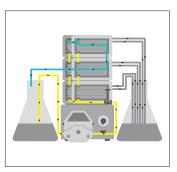


Vivaflow® 50

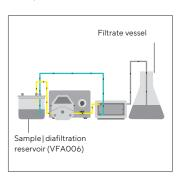




Flip-flow recirculation path



Multiple cassettes



Single cassette

0.1 to 3 L Samples

The unique, patented Vivaflow®* 50 system provides ease of use, performance, flexibility and economy that are unrivaled by any laboratory or pilot-scale filtration system on the market.

Unique Features

- The thin-channel, flip-flow recirculation path provides high crossflow velocities with minimum pump requirements
- No need for pressure holders
- Crystal clear for simple checking of the concentrate and membrane
- Unique interlocking modules with series connectors for easy scale up
- Disposable

Unique Performance

- A single 50 cm² module will typically reduce 500 mL to less than 15 mL in under 50 minutes
- Less than 10 mL minimum system recirculation for the highest concentration factors
- Less than 500 μL non-recoverable hold-up volume
- Near total recoveries achievable with a single 10 mL rinse

Unique "flip-flow" thin channel flow path results in high turbulence and linear velocity for exceptional flux, even at high concentrations.

Vivaflow® 50		
Dimensions	Overall L W H Channel W H Active membrane area Hold-up volume (module) Minimum recirculation volume Non-recoverable hold-up	25 107 84 mm 15 0.3 mm 50 cm ² 1.5 mL <10 mL <0.5 mL
Operating conditions	Pump flow Maximum pressure Maximum temperature	200 to 400 mL/min 3 bar (45 psi) 60°C
Materials of construction	Main housing Flow channel Membrane support Seals and O-rings Pressure indicator Flow restrictor Fittings Tubing	Polycarbonate TPX (PMP) TPX (PMP) Silicone Polypropylene, SS spring Polypropylene Nylon PVC (medical grade)

 $^{^{\}star}$ Vivaflow $^{\!\!0}$ is a registered trademark in the U.S., Japan and the European Union.

Performance Characteristics				
Time to concentrate up to $20 \times [min.]$ at 3 bar inlet pressure, $20 ^{\circ} \text{C}$				
Single device	Three devices	Solute recovery %		
250 mL start volume	1 L start volume	Direct	After 10 mL rinse	
34	49	96%	>99%	
22	32	94%	>99%	
38	55	96%	>99%	
22	32	92%	99%	
20	29	92%	98%	
43	62	92%	98%	
40	58	92%	98%	
33	47	92%	98%	
	Single device 250 mL start volume 34 22 38 22 20	Single device 250 mL 1 L start volume 34 49 22 32 38 55 22 20 29 43 62 40 58	Single device 250 mL 1L start volume Direct 34 49 96% 22 32 94% 38 55 96% 22 32 92% 20 29 92% 43 62 92% 40 58 92%	

Vivaflow® 50*	Qty./Pkg.	Prod. No.
3,000 MWCO PES	2	VF05P9
5,000 MWCO PES	2	VF05P1
10,000 MWCO PES	2	VF05P0
30,000 MWCO PES	2	VF05P2
50,000 MWCO PES	2	VF05P3
100,000 MWCO PES	2	VF05P4
1,000,000 MWCO PES	2	VF05P6
0.2μm PES	2	VF05P7
100,000 MWCO RC	2	VF05C4

 $^{*\} Viva flow ^{@}\ 50\ cassettes\ are\ supplied\ with\ feed,\ retentate\ and\ filtrate\ tubing,\ 0.6\ mm\ flow\ restrictor\ and\ luer\ fittings.$

Vivaflow® 50 Complete Set of Accessories		
Pump (230 V), Easy Load pump head (size 16), tubing, 500 mL sample diafiltration reservoir, cassette stand, pressure indicator, T-connectors, series interconnectors	1	VFS502
Pump (115 V), Easy Load pump head (size 16), tubing, 500 mL sample diafiltration reservoir, cassette stand, pressure indicator, T-connectors, series interconnectors	1	VFS504

Accessories	Qty./Pkg.	Prod. No.
Masterflex economy drive variable speed peristaltic pump (230 V)	1	VFA004
Masterflex economy drive variable speed peristaltic pump (115 V)	1	VFA009
500 mL sample and or diafiltration reservoir	1	VFA006
Masterflex Easy-Load pump head (size 16)	1	VFA031
Vivaflow® 50 stand	1	VFA032
Pressure indicator (1 - 3 bar)	1	VFA034

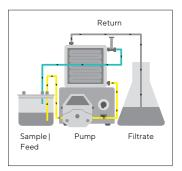
PVC Tubing and Fittings	Qty./Pkg.	
Size 16 PVC pump tubing and Luer fittings (3 m, 3.2×1.6 mm)	1	VFA004
Flow restrictor set, 2 each of 0.4, 0.6 and 0.8 mm	6	VFA009
T-connectors for running 2 stacks	2	VFA030
Series interconnectors	6	VFA031
Female luer fittings	10	VFA032
VF50 tubing kit (2×1m size 16 PVC tubing with luer fittings, 2×50 cm size 16 PVC tubing with 0.6 mm flow restrictors, 1 x series interconnector)	1	VFA034
Flow restrictor, 0.6 mm	6	VFA035

Visit us at www.sartorius.com/Vivaflow50 to get additional info. Here you can find instructions on how to use Vivaflow® 50 for

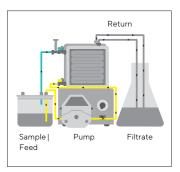
- Measurement of soluble trace metals in seawater
- Preparation of biological nanoparticles and medical nanocarriers
- Concentration and purification of viruses

Vivaflow® 50R





Vivaflow® 50R - Single cassette



Vivaflow® 50R - Two cassettes

0.1 to 1 L Samples

Concentrate 100 mL to under 20 mL in just a few minutes or concentrate one liter 50-fold in less than 60 minutes. Alternatively, speed up your process by using two Vivaflow® 50R units in parallel and concentrate 1 L in under 30 min.

Vivaflow® 50R is a plug-and-play laboratory crossflow cassette for concentrating up to 1 L aqueous samples. The active membrane area per device is 50 cm².

One unit comes with all the necessary accessories for running the device with a laboratory pump and a size 16 pump head. For speeding up concentration, two cassettes can be run simultaneously.

- Fast and easy protein sample concentration
- Reusable
- Concentrates volumes from 0.1 L to 1 L
- Optimal for concentration of culture supernatants and viruses
- The most compact crossflow cassette with a premium Hydrosart® membrane

Specifications

Vivaflow® 50R		
Dimensions	Overall L W H Channel W H Active membrane area Hold-up volume (module) Min. recirculation volume Non-recoverable hold-up	24 100 100 mm 7.5 0.4 mm 50 cm ² 1.7 mL 10 mL < 0.5 mL
Operating conditions	Pump flow Maximum pressure Maximum temperature	200 to 400 mL/min 4 bar (60 psi) 60°C
Materials of construction	Main housing Flow channel Membrane support Seals and O-rings Pressure indicator Flow restrictor Fittings Tubing	Acrylic Acrylic Polypropylene Silicone Polypropylene, SS spring Polypropylene Nylon PVC (medical grade)

Performance Characteristics				
	Time to concentrate up to 20× [min.] at 3.0 bar inlet 2.5 bar outlet pressure, 20 $^{\circ}$ C			
	Start volume 250 mL	Average flux [mL/min]	Direct recovery [%]	Recovery after 25 mL rinse [%]
Lysozyme 0.25 mg/mL				
(14,000 MW)				
5,000 MWCO Hydrosart®	70	3.4	96%	98%
10,000 MWCO Hydrosart®	23	10.3	94%	96%
BSA 1.0 mg/mL (66,000 MW)				
10,000 MWCO Hydrosart®	24	9.9	98%	>99%
30,000 MWCO Hydrosart®	15	15.8	97%	>99%
γ Globulins 1.0 mg/mL (150,000 MW)				
100,000 MWCO Hydrosart®	46	5.2	97%	>99%

Performance Characteristics				
	Time to concentrate up to 20× [min.] at 3.0 bar inlet 2.5 bar outlet pressure, 20 $^{\circ}$ C			
	Start volume 250 mL	Average flux mL/min	Recovery % Direct	25 mL rinse
Start volume 1 L (one Vivaflow® 50R at 3 bar) 10,000 MWCO Hydrosart® BSA 1.0 mg/mL	95	10.0	98%	>99%
Start volume 1 L (two Vivaflow® 50R in parallel at 3 bar) 10,000 MWCO Hydrosart® BSA 1.0 mg/mL	48	19.8	98%	>99%

Ordering Information

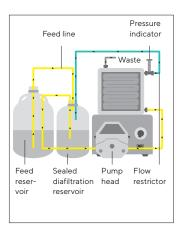
Vivaflow® 50R*	Qty./Pkg.	Prod. No.
5,000 MWCO Hydrosart®	1	VF05H1
10,000 MWCO Hydrosart®	1	VF05H0
30,000 MWCO Hydrosart®	1	VF05H2
100,000 MWCO Hydrosart®	1	VF05H4
* Vivaflow® 50R and filtrate tubing, 0.6 mm flow restrictor, luer fittings and a pressure ind	icator.	
Vivaflow® 50R Complete Set of Accessories		
Pump (230 V), Easy-Load pump head (size 16), tubing, 500 mL sample diafiltration reservoir	1	VFS202
Pump (115 V), Easy-Load pump head (size 16), tubing, 500 mL sample diafiltration reservoir	1	VFS204
Accessories		
Masterflex economy drive variable speed peristaltic pump (230 V)	1	VFP001
Masterflex economy drive variable speed peristaltic pump (115 V)	1	VFP002
500 mL sample and or diafiltration reservoir	1	VFA006
Masterflex Easy-Load pump head (size 16)	1	VFA012
Tubing and Fittings		
Size 16 tubing and Luer fittings (3 m, 3.2×1.6 mm)	1	VFA004
T-connectors for running 2 cassettes	2	VFA030
Flow restrictor set, 2 each of 0.4, 0.6 and 0.8 mm	6	VFA009
Female luer fittings, size 16	10	VFA032
Flow restrictors, 0.6 mm	6	VFA035

Visit us at www.sartorius.com/Vivaflow50R to get additional info. Here you can find instructions on how to use Vivaflow® 50R for

- Preparation of biological nanoparticles and medical nanocarriers
- Concentration and purification of viruses

Vivaflow® 200





Vivaflow® 200 setup for diafiltration

0.5 to 5 L Samples

Concentrate 250 mL to under 20 mL in just a few minutes or concentrate one liter 50-fold in less than 30 minutes. Alternatively, use two Vivaflow® 200 units in parallel and concentrate 5 L in under 75 minutes.

Nearly total sample recoveries can be expected with most solutions.

Each cassette is supplied complete with tubing, pressure indicator, flow restrictor and high-pressure pump tubing. All you need is a peristaltic pump capable of handling 6.4 mm OD (size 16) tubing. Should your pump head require larger tubing, just use the interconnecter provided to attach your own peristaltic tubing to this standard product.

To operate two cassettes in parallel, the only additional accessories needed are a Y-connector and size 15 pump head.

Specifications

Vivaflow® 200		
Dimensions	Overall L W H	38 126 138 mm
	Channel W H	10 0.4 mm
	Active membrane area	200 cm ²
	Hold-up volume (module)	5.3 mL
	Min. recirculation volume	<20 mL
	Non-recoverable hold-up	<2mL
Materials of construction	Main housing	Acrylic
	Flow channel	Acrylic
	Membrane support	Polypropylene
	Seals and O-rings	Silicone
	Pressure indicator	Polypropylene,
		SS spring
	Flow restrictor	Polypropylene
	Fittings	Nylon
	Tubing	PVC (medical grade)
Operating conditions	Pump flow	200 to 400 mL/min
-	Maximum pressure	4 bar (60 psi)
	Maximum temperature	60°C

Performance Characteristics				
	Time to concentrate up to 20× [min.] at 3 bar inlet pressure, 20°C			
	Start volume 1 L	Average flux [mL/min]	Direct recovery [%]	Recovery after 25 mL rinse [%]
Lysozyme 0.25 mg/mL (14,000 MW)				
2,000 MWCO Hydrosart®	160	6	97%	>99%
3,000 MWCO PES	180	5	97%	>99%
BSA 1.0 mg/mL (66,000 MW)				>99%
5,000 MWCO PES	29	33	98%	>99%
5,000 MWCO Hydrosart®	70	14	98%	>99%
10,000 MWCO PES	23	41	96%	>99%
10,000 MWCO Hydrosart®	35	27	98%	
30,000 MWCO PES	25	38	96%	99%
30,000 MWCO Hydrosart®	20	48	96%	>99%
50,000 MWCO PES	22	43	96%	98%
γ Globulins 1.0 mg/mL (average 160,000 MW)				
100,000 MWCO PES	54	18	96%	99%
Yeast 1.0 mg/mL (S. Cerevisiae)				
0.2 μm PES	11	86	92%	98%
Dilute solute concentration, start volume 1 L at 3 bar, 10,000 MWCO PES				
BSA 0.001 mg/mL	18	52	90%	98%
BSA 0.01 mg/mL	20	47	92%	98%
BSA 0.1 mg/mL	21	45	94%	99%
Start volume 5 L (two Vivaflow® 200 in parallel at 3 bar) 10.000 MWCO PES				
BSA 1.0 mg/mL (66,000 MW)	67	70	97%	>99%

Visit us at www.sartorius.com/Vivaflow200 to get additional info. Find instructions on how to use Vivaflow® 200 for

- The measurement of soluble trace metals in seawater
- The workflow in protein research laboratories
- Preparation of biological nanoparticles and medical nanocarriers
- Concentration and purification of viruses
- Concentrating hybridoma supernatants prior to to affinity chromatography

Ordering Information

Vivaflow® 200*	Qty./Pkg.	Prod. No.
3,000 MWCO PES	1	VF20P9
5,000 MWCO PES	1	VF20P1
10,000 MWCO PES	1	VF20P0
30,000 MWCO PES	1	VF20P2
50,000 MWCO PES	1	VF20P3
100,000 MWCO PES	1	VF20P4
0.2 μm PES	1	VF20P7
2,000 MWCO Hydrosart®	1	VF20H9
5,000 MWCO Hydrosart®	1	VF20H1
10,000 MWCO Hydrosart®	1	VF20H0
30,000 MWCO Hydrosart®	1	VF20H2
100,000 MWCO Hydrosart®	1	VF20H4

 $^{^{\}star}$ Vivaflow $^{\circ}$ 200 cassettes are supplied with feed, retentate and filtrate tubing, 0.6 mm flow restrictor, luer fittings and a pressure indicator.

Vivaflow® 200 Complete Set of Accessories**		
Pump (230 V), Easy-Load pump head (size 16), tubing, 500 mL sample diafiltration reservoir	1	VFS202
Pump (115 V), Easy-Load pump head (size 16), tubing, 500 mL sample diafiltration reservoir	1	VFS204

^{**} VFS202 and VFS204 are suitable only for operation of a single Vivaflow $^{\circ}$ 200 cassette. To operate 2 cassettes in parallel, an Easy-Load size 15 pump head is required.

Accessories	Qty./Pkg.	Prod. No.
Masterflex economy drive variable speed peristaltic pump (240 V)	1	VFP001
Masterflex economy drive variable speed peristaltic pump (115 V)	1	VFP002
500 mL sample and or diafiltration reservoir	1	VFA006
Masterflex Easy-Load pump head (size 16)	1	VFA012
Masterflex Easy-Load pump head (size 15)	1	VFA013


Tubing and Fittings	Qty./Pkg.	Prod. No.
Size 15 tubing and Luer fittings (3 m, 4.8 mm×2.6 mm)	1	VFA003
Size 16 tubing and Luer fittings (3 m, 3.2 mm×1.6 mm)	1	VFA004
Y-connector (size 15 to 2 × size 16 for running 2 cassettes in parallel)	1	VFA005
Flow restrictor set, 2 each of 0.4, 0.6 and 0.8 mm	6	VFA009
Female luer fittings, size 16	10	VFA032
Flow restrictors, 0.6 mm	6	VFA035
Female luer fittings, size 15	10	VFA036

Vivapore® Solvent Absorption Concentrators





Vivapore® 5



Vivapore® 10 | 20

3 to 20 mL Samples

With no need for additional equipment, pressure or vacuum, solvent absorption is the most economic and user-friendly concentration technique available to the clinician and research scientist.

Just fill the unit with the solution to be concentrated, wait for the desired concentration level to be achieved and then pipette the concentrated sample from the bottom of the device.

Vivapore® is ideal for general-purpose laboratory concentration and purification prior to further analysis. It is particularly suited for labile solutions that can denature with alternative shear- or pressure-inducing methods or that require processing in a cold room environment.

Vivapore® concentrators extend the solvent absorption technique to a totally new level of performance, application potential and ease of use.

Vivapore® solvent absorption concentrators are IVD registered devices. Article codes are only available in IVD registered countries, according to country specific regulations. Please contact Sartorius for more information on registered countries and availability.

Specifications

	Vivapore® 5	Vivapore® 10 20
Membrane material	PES	PES
Membrane MWCO	7,500	7,500
Membrane surface area	20 cm ²	28 cm ²
Reservoir material	SAN	SAN
Volume range	1 to 5 mL	2 to 10 mL 20 mL*
Minimum concentrate volume	50 μL	50 μL
Vivapore® overall dimensions		
Width (mm)	42	46
Height (mm)	82	100

 $^{^{\}ast}$ to concentrate 20 mL please use the 10 mL expansion reservoir (VPA006)

Visit us at www.sartorius.com/en/products/lab-filtration-purification/diagnostic-sample-prep to get additional info.

Here you can find instructions on how to use Vivapore® Solvent Absorption Concentrators and Vivaspin® products for the concentration of urine samples.

	Time to concentrate up to 10× [min.]			Concentrate recovery [%]		
Product	VP5	VP10 20	VP10 20*	VP5	VP10 20	VP10 20*
Start volume	5 mL	10 mL	20 mL	5mL	10 mL	20 mL
Cytochrome c (12,600 MW)	0.25 mg/mL	0.25 mg/mL	0.1 mg/mL	0.25 mg/mL	0.25 mg/mL	0.1 mg/mL
7,500 MWCO PES	35	75	150	90%	90%	92%
BSA (66,000 MW) 7,500 MWCO PES	30	55	115	92%	92%	92%
IgG (160,000 MW) 7,500 MWCO PES	40	70	160	75%	77%	78%

^{*} with additional reservoir

Performance Characteristics

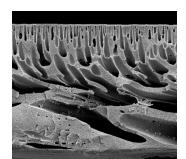
	Time to concentrate up to 50× [min.]			Concentrate recovery [%]		
Product	VP5	VP10 20	VP10 20*	VP5	VP10 20	VP10 20*
Start volume	5 mL	10 mL	20 mL	5mL	10 mL	20 mL
Cytochrome c (12,600 MW) 7,500 MWCO PES	65	70	160	91%	88%	90%
BSA (66,000 MW) 7,500 MWCO PES	45	50	105	90%	90%	92%
lgG (160,000 MW) 7,500 MWCO PES	50	65	140	53%	65%	74%

^{*} with additional reservoir

Ordering Information

Vivapore® 5*	Qty./Pkg.	Prod. No.
7,500 MWCO PES	4	VP0503**
7,500 MWCO PES	30	VP0501**
Requires Stand		
7,500 MWCO PES	100	VP0502**
Vivapore® 10 20*		
7,500 MWCO PES	4	VP2003**
7,500 MWCO PES	30	VP2001**
7,500 MWCO PES	100	VP2002**
Requires Stand		
Disposable stands for 4 units	6	VPA002**
Plastic recovery pipettes (Vivapore® 10 20)	100	VPA005**
10 mL expansion reservoir (Vivapore® 10 20)	10	VPA006**
Plastic recovery pipettes (Vivapore® 5)	100	VPA007**

^{*} includes stand and recovery pipettes
** For *In Vitro* Diagnostic (IVD) applications only, available in registered countries only.



Ultrafiltration Membrane Filters

PES 146, CTA 145 and Hydrosart® 144

Polyethersulfone (PES)

This is a general purpose membrane that provides excellent performance with most solutions when retentate recovery is of primary importance. PES membranes exhibit no hydrophobic or hydrophilic interactions and are usually preferred for their low fouling characteristics, exceptional flux and broad pH compatibility.

Cellulose Triacetate (CTA)

High hydrophilicity and exceptionally low non-specific binding characterize this membrane. Cast without any membrane support that could trap or bind passing microsolutes, these membranes are ideal for sample cleaning and protein removal, and when high recovery from the filtrate solution is of primary importance.

$Hydrosart^{\scriptsize{\circledR}}$

These membranes are also highly hydrophilic and are often preferred for their high protein recovery when processing very dilute solutions. Resistance to autoclaving, ease of cleaning and extended chemical resistance also characterize this type of membrane.

Specifications

Specifications for Polyethersulfone, Type 146				
Thickness	120 µm			
pH range	1-14			
Water flux	MWCO 10,000	0.2 mL/min/cm²		
Protein retention	Cytochrome C	95%		

Specifications for Cellulose Triacetate, Type 145				
Thickness	120 µm			
pH range	4-8			
Water flux	MWCO 10,000	0.11 mL/min/cm ²		
Protein retention	Cytochrome C	90%		

Specifications for Cellulose Triacetate, Type 145				
Thickness	180 µm			
pH range	1-13			
Water flux	MWCO 10,000	0.08 mL/min/cm ²		
Protein retention	Cytochrome C	99%		

Ordering Information

Polyethersulfone Membrane Filters, Type 146				
Ø in mm	MWCO	Qty./Pkg.	Prod. No.	
47	1,000	10	1460947D	
63	1,000	10	1460963D	
76	1,000	10	1460976D	
25	5,000	10	1462925D	
47	5,000	10	1462947D	
63	5,000	10	1462963D	
76	5,000	10	1462976D	
25	10,000	10	1463925D	
63	10,000	10	1463963D	
76	10,000	10	1463976D	
150	10,000	10	14639-150D	
25	30,000	10	1465925D	
63	30,000	10	1465963D	
76	30,000	10	1465976D	
25	50,000	10	1465025D	
47	50,000	10	1465047D	
76	50,000	10	1465076D	
25	300,000	10	1467925D	
47	300,000	10	1467947D	
76	300,000	10	1467976D	

Cellulose Triacetate Membrane Filters, Type 145				
Ø in mm	MWCO	Qty./Pkg.	Prod. No.	
25	5,000	10	1452925D	
47	5,000	10	1452947D	
25	10,000	10	1453925D	
47	10,000	10	1453947D	
50	10,000	10	1453950D	
25	20,000	10	1454925D	
43	20,000	10	1454943D	
47	20,000	10	1454947D	
47	20,000	100	1454947N	
63	20,000	10	1454963D	

Hydrosart® Membrane Filters, Type 144				
Ø in mm	MWCO	Qty./Pkg.	Prod. No.	
25	5,000	10	1442925D	
44	5,000	10	1442944D	
63	5,000	10	1442963D	
76	5,000	10	1442976D	
25	10,000	10	1443925D	
47	10,000	10	1443947D	
63	10,000	10	1443963D	
76	10,000	10	1443976D	
25	30,000	10	1445925D	
47	30,000	10	1445947D	
63	30,000	10	1445963D	
76	30,000	10	1445976D	